





Do you need to complete a **Commodity Vendor Declaration?**

Our electronic Commodity Vendor Declaration (CVD) streamlines the contract and delivery process between Growers, Buyers, Receivers and End Users without the messy paperwork.



Quick to complete within myNGR, including tips and explanatory notes to guide completion.



Immediately available for your Buyer and Receiver to view.



No need for physical paperwork to go with trucks for delivery.



CVD details can not be edited, changed or altered once complete, ensuring what you entered remains the same.



Completed CVDs can be viewed anytime and available as PDFs.



Stored indefinitely and securely in myNGR.

How to complete a Commodity Vendor Declaration



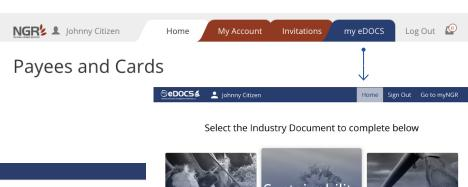
1. Visit my.ngr.com.au on any device

Tip: When using a mobile device, landscape orientation of the screen works best.

2. Click the myeDOCS tab in the top menu

- Next click the 'myCVD' tile.
- Then click the + beside 'CVD' on the left-hand side menu.

⊚eDOCS€







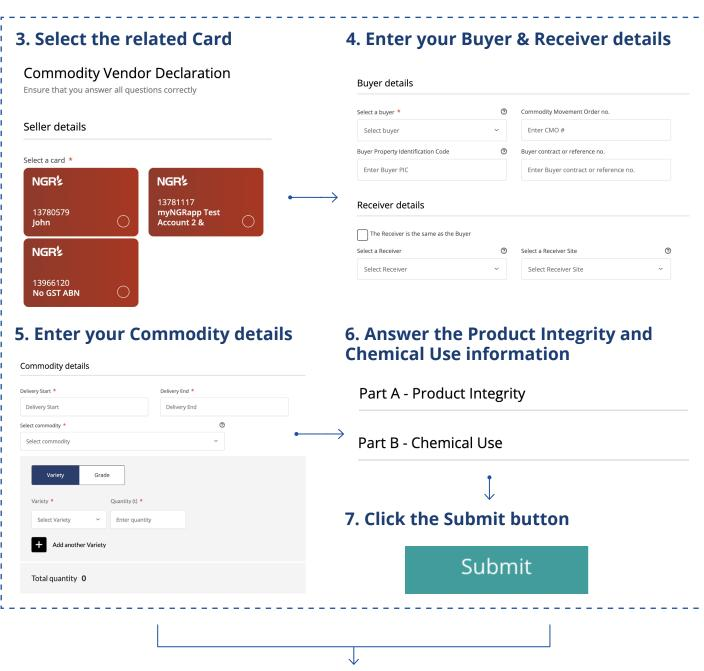


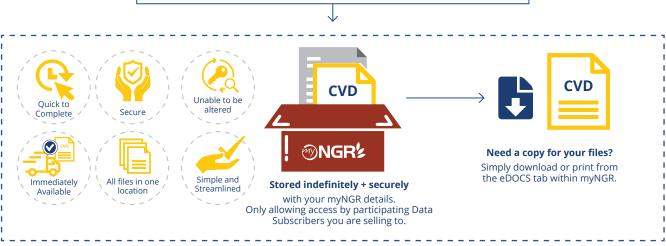






Commodity Vendor Declaration Factsheet







WEBSITE ngr.com.au

